

### **Euro wrap-up**

#### **Overview**

- Bunds made gains as the ZEW survey suggested that investor expectations of German business conditions have improved to a nine-month high on expectations of cooling inflation and lower rates.
- Gilts outperformed as UK pay growth moderated while payrolls fell slightly and jobless claims rose again.
- Wednesday will bring October data for euro area industrial production and UK GDP.

Chris Scicluna	<b>Emily Nicol</b>
+44 20 7597 8326	+44 20 7597 8331

Daily bond ma	rket moveme	nts
Bond	Yield	Change
BKO 3.1 12/25	2.703	+0.004
OBL 2.4 10/28	2.206	-0.022
DBR 2.6 08/33	2.219	-0.048
UKT 3½ 10/25	4.502	-0.105
UKT 4½ 06/28	4.035	-0.108
UKT 31/4 01/33	3.949	-0.127

\*Change from close as at 4:00pm GMT. Source: Bloomberg

#### Euro area

#### German investors more upbeat about outlook as expectations of rate cuts rise

Ahead of Friday's flash December PMIs, today's German ZEW investor survey findings were broadly consistent with progress towards a stabilization in economic conditions in the euro area's largest member state this quarter. In particular, the survey's current assessment balance rose for the second successive month in December, by 2.7pts to a four-month high of -77.1. Admittedly, the improvement was smaller than had been expected by the Bloomberg survey consensus, and for a second successive month no survey respondent judged conditions to be 'good'. Moreover, despite the recent improvement, the average index for the fourth quarter as a whole was some 9pts below the Q3 average, and well below the average in the five years before the pandemic (+54.2), tallying with perceptions that Germany's economy remains fragile and likely slipped into mild technical recession in the second half of this year. Nevertheless, the recovery in investors' expectations for the coming six months – up for a fifth consecutive month to a nine-month high of 12.8 – was more encouraging, supporting our view that the bottom in Germany's downturn has been reached in Q4. The survey detail suggests that the investor mood has been boosted by moderating inflation and the prospect of looser monetary policy. Indeed, while the share of respondents expecting inflation to rise over the coming six months rose to its highest in more than a year (9%), roughly two-thirds continued to expect it to decline. And the share expecting short-term interest rates to fall in the next six months more than doubled in December to 47%. Against this backdrop, there was diminished optimism with respect to bank profits over the coming six months, offsetting less pessimism among construction, services and retail firms.

#### The day ahead in the euro area

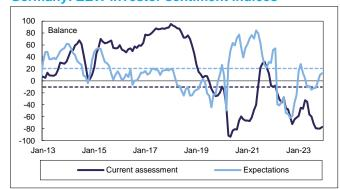
Ahead of Thursday's ECB announcements, tomorrow will provide a further update on the euro area's manufacturing performance at the start of Q4, with data for industrial production in October. Figures published so far by the member states – including very modest declines in Germany, France and Italy and a more substantial drop in Ireland (-7.0%M/M) – suggest that euro area IP fell about ½%M/M in October, which would mark the third monthly drop out of the past four.

#### **UK**

#### Wage growth moderating as inflation eases

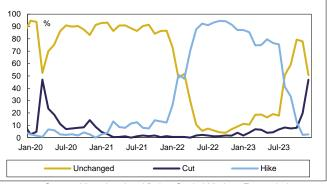
With inflation slowing, pay growth – currently one of the three key variables in the BoE's policy reaction function – continues to moderate too, adding to evidence that the labour market as a whole is becoming steadily less tight. Growth in total average weekly earnings in October of 7.2%3M/Y was still highly elevated by historical standards. But that was 1.5ppts

#### **Germany: ZEW investor sentiment indices\***



\*Dashed lines represent long-run average. Source: Macrobond and Daiwa Capital Markets Europe Ltd.

#### **Germany: ZEW expectations for interest rates**



Source: Macrobond and Daiwa Capital Markets Europe Ltd.



down from the peak in July and 0.5ppt below the median forecast on the Bloomberg survey. Stripping out the influence of bonuses, regular pay growth similarly slowed ahead of expectations in October to 7.3%3M/Y, 0.6ppt below the summer peak, with regular private sector pay easing to the same rate. Most importantly, those figures are exaggerated by the extremely sharp pay rises in the spring, when workers were seemingly more determined and better able to extract compensation for the high inflation of the past couple of years. And on a three-month basis, pay growth has recently slowed significantly. Excluding bonuses, regular pay growth moderated in October to 4.4%3M/3M annualised, down more than 5ppts from the peak in June. And private sector regular pay growth eased 1.8ppts in October to 4.0%3M/3M annualised, 6.5ppts below the peak, with a moderation in all major sectors. Moreover, on the (admittedly volatile) single-month basis, nominal private sector pay actually fell in October, suggestive of continued weakening of momentum heading towards year-end. Indeed, if anything, the BoE's projections for private sector regular pay growth of 7.2%3M/Y at year-end and 6.5%3M/Y next March are now looking on the high side.

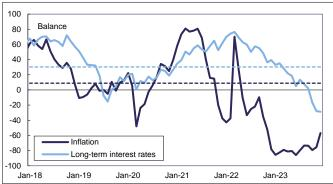
#### Most evidence points to gradual loosening of labour market conditions

Alternative measures of labour earnings provide a similar story to the ONS figures. For example, the rate of growth of median pay using HMRC data slowed 0.9ppt in November to 5.3%Y/Y, 4.3ppts below the June peak, and to just 0.8%3M/3M annualised. And, last week, the REC survey measure of permanent staff starting salaries fell for a seventh successive month in November to the lowest level since March 2021, well below the average in the five years before the pandemic. Those indicators suggest that another of the BoE's current key variables in its policy reaction function, the underlying tightness of the labour market, is gradually easing too. Indeed, the number of job vacancies in the economy fell for a seventeenth successive month in the three months to November, dropping 45k on the quarter to 949k. In addition, the number of payroll employees – admittedly a figure that is typically revised after the initial estimate – edged down 13k last month. And jobless claims rose in November for the third successive month, and for the seventh month out of the past nine, albeit leaving the claimant count rate unchanged at 4.0%.

#### ONS alternative measure suggests unemployment broadly stable below BoE NAIRU estimate

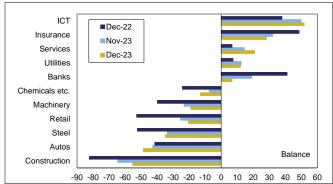
As the official Labour Force Survey indicators are currently suspended due to the low survey response rate, however, the BoE will be unsure about the precise extent of underlying tightness of the labour market. Indeed, the ONS's new alternative measures, informed by the payrolls and jobless claims data, suggest that the employment (75.7% for those aged 16-64 years) and unemployment rates (4.2% for those aged 16 and over) were broadly unchanged in the three months to October. As such, while it was up 0.5ppt from a year earlier, the alternative estimate of the unemployment rate was still below the

#### Germany: ZEW inflation & 10Y Bund expectations\*



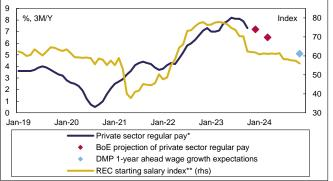
\*Dashed lines represent long-run average. Source: Refinitiv Datastream and Daiwa Capital Markets Europe Ltd.

#### **Germany: ZEW survey profit expectations**



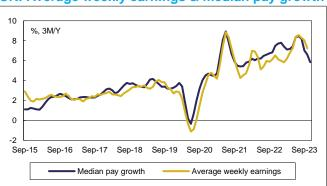
Source: Refinitiv Datastream and Daiwa Capital Markets Europe Ltd.

#### **UK: Wage growth measures**



\*Data between January 2020 and November 2022 is BoE staff estimate of underlying private sector regular pay growth. \*\*REC index has 12-month lead. Source: Macrobond, BoE, S&P Global and Daiwa Capital Markets Europe Ltd.

#### UK: Average weekly earnings & median pay growth



Source: Macrobond, Refinitiv Datastream and Daiwa Capital Markets Europe Ltd.



BoE's new estimate of the medium-term equilibrium rate or NAIRU (4½%), which was revised up last month due to evidence of less efficiency in job matching. The BoE will also be mindful that the aforementioned measure of payrolled employees, as well as a survey measure of workforce jobs, which rose 210k on the quarter to a new series high in September, remain well above their levels just before the pandemic. It will also note that, thanks to lower inflation, pay is rising again in real terms – deflated by the ONS's preferred CPIH measure, real regular pay in October was up 1.4%3M/Y, 4.1ppts stronger than the same period last year. Looking ahead, the cut in National Insurance Contributions will further increase take-home from January. And the National Living Wage will rise by 9.8% in April for workers aged 21 and over, and at a faster rate than that for younger workers, to provide a further (probably modest) positive impulse to pay at the low end of the scale early next year. Moreover, thanks to the recent drop in swap rates, the associated easing in mortgage rates suggests that the disposable incomes of re-mortgaging households will not be squeezed quite so much over coming quarters too.

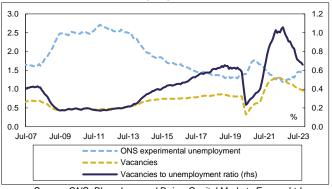
#### MPC to maintain tightening bias on slightly improved economic outlook

So, at this week's monetary policy meeting, the MPC will probably judge that the near-term economic growth outlook has improved somewhat since updating its macroeconomic projections just last month. So, it might also judge that the unemployment rate will not rise over coming quarters quite as far as it previously expected (i.e. to 4.7% by end-2024 and to 5.0% by end-2025). It will consider private regular pay growth on the three-month annualised basis to remain above rates that might be considered consistent with the achievement of the inflation target over the medium term, and will not take for granted its continued moderation over coming quarters. And despite the downside surprise in the October data, it will not need reminding that services, core and headline inflation, all remain elevated by historical standards and higher than in any other G7 economy. So, despite today's evidence of softening pay momentum, it will remain mindful of persisting upside risks to the inflation outlook. And consistent with recent comments by most members of the Committee, including BoE Governor Bailey, we expect the MPC on Thursday to insist that policy will need to remain restrictive for an extended period of time, and indeed maintain its tightening bias. So, it will appear to push against the swaps market, which is now fully pricing a first rate cut next June and two or three further cuts before the end of the year. Like the market, we expect the first cut to come next summer, albeit not until August.

#### The day ahead in the UK

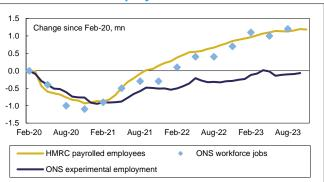
Ahead of the BoE's policy announcement on Thursday, tomorrow will bring the monthly GDP data for October. Despite a further decline in retail sales at the start of Q4, and sluggish activity in the manufacturing and construction sectors, we think GDP might report a third successive very modest monthly increase in growth (0.1%M/M), supported by stronger growth in the healthcare sector. Figures in line with our expectation should suggest that a contraction in UK GDP should just about be avoided in Q4.

#### **UK: Vacancies & unemployment**



Source: ONS, Bloomberg and Daiwa Capital Markets Europe Ltd.

#### **UK: Measures of employment**



Source: Bloomberg, ONS and Daiwa Capital Markets Europe Ltd.



## European calendar

Economic data						
Country	Release	Period	Actual	Market consensus/ <u>Daiwa forecast</u>	Previous	Revised
Germany	ZEW current assessment (expectations) balance	Dec	-77.1 (12.8)	-75.5 (8.8)	-79.8 (9.8)	-
UK 🎇	Payrolled employees, monthly change '000s	Nov	-13	-	33	39
200	Unemployment claimant count rate % (change '000s)	Nov	4.0 (16.0)	-	4.0 (17.8)	- (8.9)
200	Average weekly earnings (excluding bonuses) 3M/Y%	Oct	7.2 (7.3)	7.6 (7.4)	7.9 (7.7)	8.0 (7.8)
Auctions						
Country	Auction					
UK 🎇	sold £3.75bn of 4.5% 2028 bonds at an average yield of 4.041%	)				

Source: Bloomberg and Daiwa Capital Markets Europe Ltd.

Yesterd	ay's re	esults					
Economi	c data						
Country		Release	Period	Actual	Market consensus/ Daiwa forecast	Previous	Revised
UK	32	Rightmove house price index M/M% (Y/Y%)	Dec	-1.9 (-1.1)		-1.7 (-1.3)	-
Auctions	i						
Country		Auction					
- Nothing to report -							

Source: Bloomberg and Daiwa Capital Markets Europe Ltd.

Tomorrow's releases						
Economic	data					
Country		GMT	Release	Period	Market consensus/ <u>Daiwa forecast</u>	Previous
Euro area	$ \langle \langle \rangle \rangle $	10.00	Industrial production M/M% (Y/Y%)	Oct	<u>-0.5 (-4.7)</u>	-1.1 (-6.9)
UK	36	07.00	GDP M/M% (3M/3M/)	Oct	<u>0.1 (0.2)</u>	0.2 (0.3)
	$\geq$	07.00	Industrial production M/M% (Y/Y%)	Oct	-0.1 (1.1)	0.0 (1.5)
	$\geq$	07.00	Manufacturing production M/M% (Y/Y%)	Oct	0.0 (1.9)	0.1 (3.0)
	$\geq$	07.00	Index of services M/M% (3M/3M%)	Oct	-0.1 (0.2)	0.2 (-0.1)
	$\geq$	07.00	Construction output M/M% (Y/Y%)	Oct	-0.2 (1.4)	0.4 (2.8)
	38	07.00	Trade (goods) balance £bn	Oct	- (-14.1)	-1.6 (-14.3)
Auctions a	and eve	ents				
Italy		10.00	Auction: €3.0bn of 3.85% 2026 bonds			
		10.00	Auction: €3.0bn of 4.00% 2030 bonds			
UK	38	10.00	Auction: £2.0bn of 3.75% 2053 bonds			

Source: Bloomberg and Daiwa Capital Markets Europe Ltd.

Euro wrap-up 12 December 2023



# Access our research blog at: <a href="https://www.uk.daiwacm.com/ficc-research/recent-blogs">https://www.uk.daiwacm.com/ficc-research/recent-blogs</a>

This research report is produced by Daiwa Securities Co. Ltd., and/or its affiliates and is distributed by Daiwa Capital Markets Europe Limited ("DCME"). DCME is authorised and regulated by The Financial Conduct Authority and is a member of the London Stock Exchange. DCME and its affiliates may, from time to time, to the extent permitted by law, participate or invest in other financing transactions with the issuers of the securities referred to herein (the "Securities"), perform services for or solicit business from such issuers, and/or have a position or effect transactions in the Securities or derivatives or options thereof and/or may have acted as an underwriter during the past twelve months for the issuer of such securities. In addition, employees of DCME and its affiliates may have positions and effect transactions in such the Securities or derivatives or options thereof and may serve as Directors of such issuers. DCME may, to the extent permitted by applicable UK law and other applicable law or regulation, effect transactions in the Securities before this material is published to recipients.

This publication is intended only for investors who are professional clients as defined in MiFID II and should not be distributed to retail clients as defined in MiFID II. Should you enter into investment business with DCME's affiliates outside the United Kingdom, we are obliged to advise that the protection afforded by the United Kingdom regulatory system may not apply; in particular, the benefits of the Financial Services Compensation Scheme may not be available.

DCME has in place organisational arrangements for the prevention and avoidance of conflicts of interest. Our conflict management policy is available at <a href="https://www.uk.daiwacm.com/about-us/corporate-governance-regulatory">https://www.uk.daiwacm.com/about-us/corporate-governance-regulatory</a>. Regulatory disclosures of investment banking relationships are available at <a href="https://daiwa3.bluematrix.com/sellside/Disclosures.action">https://daiwa3.bluematrix.com/sellside/Disclosures.action</a>.

#### **Explanatory Document of Unregistered Credit Ratings**

This report may use credit ratings assigned by rating agencies that are not registered with Japan's Financial Services Agency pursuant to Article 66, Paragraph 27 of the Financial Instruments and Exchange Act. Please review the relevant disclaimer regarding credit ratings issued by such agencies at:

<a href="https://drp.daiwa.co.jp/rp-daiwa/direct/reportDisclaimer/credit">https://drp.daiwa.co.jp/rp-daiwa/direct/reportDisclaimer/credit</a> ratings.pdf. If you need more information on this matter, please contact the Research Production Department of Daiwa Securities.

#### IMPORTANT

This report is provided as a reference for making investment decisions and is not intended to be a solicitation for investment. Investment decisions should be made at your own discretion and risk. Content herein is based on information available at the time the report was prepared and may be amended or otherwise changed in the future without notice. We make no representations as to the accuracy or completeness. Daiwa Capital Markets Europe Limited retains all rights related to the content of this report, which may not be redistributed or otherwise transmitted without prior consent.