Europe Economic Research 24 February 2023



Euro wrap-up

Overview

- Bunds followed USTs lower despite a significant downwards revision to German Q4 GDP.
- Gilts also made losses as UK consumer confidence rose to a ten-month high.
- The coming week brings the flash estimate of euro area inflation in February as well as the account of the most recent ECB monetary policy meeting.

Chris Scicluna	Emily Nicol
+44 20 7597 8326	+44 20 7597 8331

Daily bond ma	rket moveme	nts
Bond	Yield	Change
BKO 2½ 03/25	3.014	+0.124
OBL 2.2 04/28	2.629	+0.086
DBR 2.3 02/33	2.536	+0.063
UKT 1 04/24	4.027	+0.107
UKT 1¼ 07/27	3.667	+0.097
UKT 41/4 06/32	3.654	+0.067

*Change from close as at 4:00pm GMT. Source: Bloomberg

Euro area

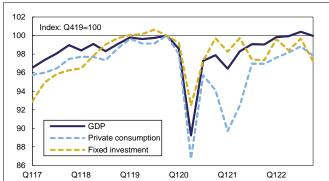
Euro area GDP growth in Q4 likely to be revised away on sharper German contraction

The initial estimate of German GDP growth in Q4 was revised down today by 0.2ppt to take the contraction in economic output to a chunky 0.4%Q/Q. As a result, German GDP last quarter fell marginally below the pre-pandemic level in Q419. Given the significant weakness in most December data – from retail sales (-4.9%M/M) to industrial production (-3.1%M/M) and exports (-6.3%M/M) – today's adverse revision should have been no major surprise. But it raises the probability that euro area GDP growth in Q4, which is currently estimated at 0.1%Q/Q, will be revised away when the final estimate is published on 8 March. The expenditure breakdown of German GDP last quarter, which was published for the first time today, confirmed that the weakness was due to domestic private demand. Household consumption fell for the first time since Q121 and by a sizeable 1.0%Q/Q to the lowest level in three quarters and more than 2% below the pre-pandemic level. That drop broadly matched the change in household real disposable income, which was again eroded by inflation, while the personal savings ratio was broadly stable. In addition, fixed investment fell 2.5%Q/Q to the lowest level since Q121 and almost 3% below the pre-pandemic level, with capex on machinery and equipment (-3.6%Q/Q) and construction (-2.9%Q/Q) particularly soft. With import volumes (-1.3%Q/Q) dropping at a steeper rate than exports (-1.0%Q/Q), net trade offered modest support (+0.1ppt) as did government consumption (+0.1ppt). Moreover, inventories made a larger positive contribution (+0.3ppt) as supply-chain challenges continued to ease.

German GDP likely to drop again in Q1 despite further rise in consumer confidence

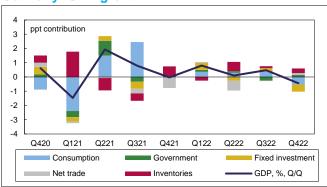
On the whole, surveys point to improved German economic sentiment in Q1 as concerns about energy supply and prices have moderated further. In tandem with this week's stronger flash PMIs, today's GfK survey reported a fifth successive monthly rise in German consumer confidence to the best level since July. Households judged the economic outlook to be the brightest in twelve months, with income expectations the best since June. Consumer willingness to spend improved too, albeit with the respective indicator for the first two months of Q1 still down on the Q4 average. Indeed, the headline GfK index remained well below the long-run average too suggesting that households are still downbeat. And coupled with the findings of the ifo survey, which pointed to little if any improvement in economic activity in January and February, the evidence still points to a further quarter of subdued household consumption in Q1 not least as real disposable income remains pressured. With the exceptionally weak December activity data pointing to significant negative carry-over from the end of 2022, we forecast another quarter of German economic contraction in Q1, albeit smaller than that in Q4.

Germany: GDP & domestic private expenditure



Source: Refinitiv and Daiwa Capital Markets Europe Ltd.

Germany: GDP growth



Source: Refinitiv and Daiwa Capital Markets Europe Ltd.



French retail sales post modest growth, but consumer confidence remains very subdued

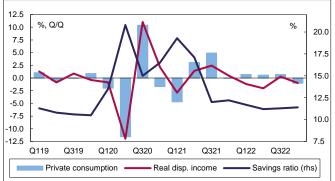
Like in Germany, French household consumption contracted sharply (-0.9%Q/Q) in Q422. But the weakness in France in part reflected a marked slump in spending at the start of the quarter, with the BoF's retail sales figures suggesting modest subsequent growth in November and December. And today's BoF retail survey for January reported an increase of 0.5%M/M at the start of this year to leave the level of sales some 1% above the Q4 average, but nevertheless still down 2.7%Y/Y and roughly 5½% below the pre-pandemic level. The increase in January was in part driven by a rebound in new car sales to be almost 4% above the Q4 average, while sales of consumer electronics partially reversed (up 9.7%M/M) December's slump. But sales of food, clothing and furniture fell back. And if today's French consumer confidence survey proves a good guide, growth in consumer spending will be far from vigorous over coming months. Indeed, the headline sentiment index slipped back in February, by 1pt to 82 from an upwardly revised reading in January, to be broadly in the middle of the recent low range. The weakness likely in part reflected apprehension about the government's plans for pension reforms, with households' expectations for their financial situation having deteriorated further. And the share of households considering it a good time to save rose sharply again in February to the highest since June 2021. As such, the share of households considering it a good time to make major purchases remained at a depressed level, at one of the weakest on the series and well below the long-run average.

The week ahead in the euro area

Europe

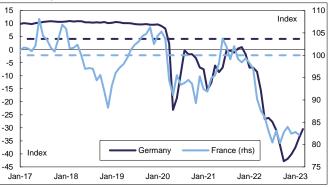
The euro area data highlight of the coming week will be the flash February inflation estimates on Thursday, which are expected to reveal that the headline HICP rate eased for a fourth consecutive month. We forecast a drop of 0.6ppt to 8.0%Y/Y, which would mark a ten-month low, but the risks to that view are skewed to the upside. The decline will again principally reflect a moderation in energy inflation, with core inflation likely to have eased only very slightly from January's record high (5.3%Y/Y). Flash national harmonised inflation figures will be published from France, Spain and Portugal (Tuesday), Germany (Wednesday) and Italy (Thursday). The latest euro area PPI inflation data (Friday) should reveal a further easing in price pressures at the factory gate, while unemployment figures (Thursday) are expected to be consistent with ongoing tightness in the labour market. Like this week's flash PMIs, the Commission's business and consumer surveys (Monday) are likely to report a further improvement in conditions in February, while the price expectations indices will likely report a further moderation. Monday will also bring the ECB's bank lending figures for January. Beyond the data, Thursday will also bring the publication of the ECB's account of the February policy-setting meeting, which saw the Governing Council raise rates by 50bps taking the cumulative tightening so far this cycle to 300bps, but also signal its intention to raise interest rates by a further 50bps in March. Given that the Governing Council also judged the inflation outlook to be more balanced,

Germany: Consumption, income & savings



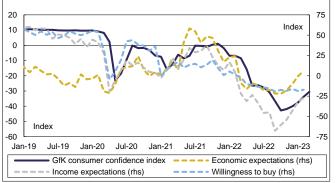
Source: Destatis, Refinitiv and Daiwa Capital Markets Europe Ltd.

Germany & France: Consumer confidence indices



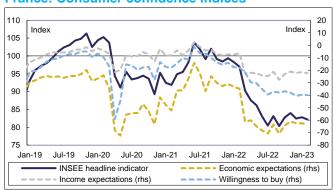
Source: Gfk, INSEE, Refinitiv and Daiwa Capital Markets Europe Ltd.

Germany: Consumer confidence indices



Source: GfK, Refinitiv and Daiwa Capital Markets Europe Ltd.

France: Consumer confidence indices



Source: INSEE, Refinitiv and Daiwa Capital Markets Europe Ltd.

Euro wrap-up 24 February 2023



and that policy decisions remained data dependent, the account will be closely watched for further insight into how much additional tightening might be anticipated beyond the current quarter.

UK

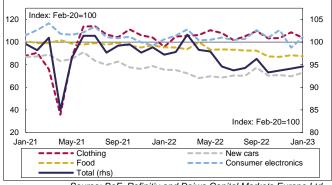
UK consumer confidence posts a surprising rebound in February

Similar to the marked improvement in UK business confidence implied by the <u>flash PMIs</u>, today's GfK consumer survey suggested that UK households were less downbeat in February. In particular, the headline confidence index jumped a larger-than-expected 7pts to -38, the highest reading since last April. This reflected improved expectations for the general economic outlook and households' own financial situations over the coming year, despite still high inflation and the erosion of real household disposable incomes. But GfK reiterated that confidence remains extremely depressed, with the headline index still 12pts below the level a year ago and more than 30pts below the pre-pandemic level. Moreover, the recovery in households purchase intentions was only modest suggesting that consumption will remain weak – indeed, the respective index was still trending so far in Q1 below the Q4 average. So, with consumer credit costs continuing to rise and the housing market downturn ongoing, consistent with yesterday's gloomy <u>CBI distributive trades survey</u> today's GfK indices suggest that the outlook for UK retail spending will remain subdued for some time to come.

The week ahead in the UK

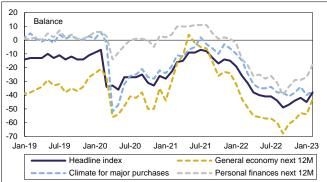
In the UK, the coming week's data calendar will be relatively light on top-tier releases. On Wednesday, the Nationwide house price index will offer further insights into housing market activity in February, with prices likely to have fallen for the fifth consecutive month to be below the level a year earlier. Given higher borrowing costs, the BoE's bank lending numbers for January (also Wednesday) are likely report that the number of mortgage approvals moderated for the fifth successive month, from December's 2½-year low of 35.6k, while mortgage lending is also likely to have fallen back. Meanwhile, the BRC's measure of shop price inflation (Wednesday) is expected to remain close to January's record high of 8%Y/Y, as retailers continue to pass on higher input costs from higher energy bills and rising wages. In terms of surveys, final manufacturing and services PMIs for February will be published on Wednesday and Friday respectively, which are highly likely to align with the renewed optimism reported in the flash release. In particular, following six successive sub-50 readings, the headline composite output PMI leapt 4.5pts in February, the most in a year, to an eight-month high of 53.0, with rebounds in both the services activity and manufacturing output indices.

France: Retail sales



Source: BoF, Refinitiv and Daiwa Capital Markets Europe Ltd.

UK: Consumer confidence



Source: GfK, Refinitiv and Daiwa Capital Markets Europe Ltd.



Daiwa economic forecasts

		20	22	2023						
		Q3	Q4	Q1	Q2	Q3	Q4	2022	2023	2024
GDP				%,	Q/Q				%, Y/Y	
Euro area	$\langle \langle \rangle \rangle$	0.3	0.1	0.0	0.1	0.1	0.2	3.5	0.6	1.0
UK) } }	-0.2	0.0	-0.2	-0.3	-0.1	0.0	4.0	-0.5	0.3
Inflation, %, Y/Y										
Euro area										
Headline HICP	$ \langle \langle \rangle \rangle $	9.3	10.0	7.7	5.7	3.9	2.2	8.4	4.8	2.2
Core HICP		4.4	5.1	5.2	4.2	3.3	2.5	3.9	3.8	2.1
UK										
Headline CPI	36	10.0	10.7	9.6	7.8	6.5	4.2	9.1	7.0	2.5
Core CPI	N N	6.3	6.4	5.5	4.5	3.6	2.8	5.9	4.1	2.6
Monetary policy, %										
ECB										
Refi Rate	$ \langle \langle \rangle \rangle $	1.25	2.50	3.50	4.25	4.25	4.25	2.50	4.25	2.50
Deposit Rate	$ \langle \rangle \rangle$	0.75	2.00	3.00	3.75	3.75	3.75	2.00	3.75	3.00
BoE		-								
Bank Rate	$\frac{3}{2}$	2.25	3.50	4.25	4.25	4.25	4.25	3.50	4.25	3.25

Source: Bloomberg, ECB, BoE and Daiwa Capital Markets Europe Ltd.

European calendar

Economic data Country Release Period Actual Market consensus/ Daiwa forecast Previous Germany GDP – second estimate Q/Q% (Y/Y%) Q4 -0.4 (0.9) -0.2 (1.1) 0.4 (1.4) GfK consumer confidence Mar -30.5 -30.5 -33.9 France INSEE consumer confidence Feb 82 80 80	Today's results							
Country Release Period Actual Daiwa forecast Previous Germany GDP – second estimate Q/Q% (Y/Y%) Q4 -0.4 (0.9) -0.2 (1.1) 0.4 (1.4) GfK consumer confidence Mar -30.5 -30.5 -33.9								
GfK consumer confidence Mar -30.5 -30.5 -33.9	Revised							
	-							
France NSEE consumer confidence Feb 92 80 80	-33.8							
Trance 1 eb 62 60 60	83							
UK GfK consumer confidence Feb -38 -43 -45	-							
Auctions								
Country Auction								
Italy sold €2.5bn of 3.4% 2028 bonds at an average yield of 3.84%								
sold €3.5bn of 4.4% 2033 bonds at an average yield of 4.34%								
sold €3.5bn of 4.4% 2028 floating rate bonds at an average yield of 2.97%								

Source: Bloomberg and Daiwa Capital Markets Europe Ltd.



The coming week's data calendar

		,	data releases		M 1 (
Country		GMT	Release	Period	Market consensus/ <u>Daiwa</u> <u>forecast/actual</u>	Previous
			Monday 27 February 2023			
Euro area	$\{(j)\}_{j=1}^n$	09.00	M3 money supply Y/Y%	Jan	3.9	4.1
		10.00	EC Economic Sentiment Index	Feb	101.0	99.9
	$\{(j)\}_{j=1}^n$	10.00	EC industry (services) sentiment index	Feb	2.0 (12.2)	1.3 (10.7)
		10.00	EC consumer confidence Index	Feb	<u>-19.0</u>	-20.7
Italy		09.00	ISTAT business (manufacturing) sentiment index	Feb	- (102.8)	109.1 (102.7)
		09.00	ISTAT consumer confidence index	Feb	-	100.9
			Tuesday 28 February 2023			
Germany		07.00	Import price index M/M% (Y/Y%)	Jan	-2.0 (5.8)	-1.6 (12.6)
France		07.45	Preliminary HICP (CPI) Y/Y%	Feb	7.0 (6.1)	7.0 (6.0)
		07.45	PPI Y/Y%	Jan	-	20.7
		07.45	Consumer goods spending M/M% (Y/Y%)	Jan	0.4 (-4.6)	-1.3 (-5.6)
		07.45	Final GDP Q/Q% (Y/Y%)	Q4	<u>0.1 (0.5)</u>	0.2 (1.0)
Spain	10	08.00	Preliminary HICP (CPI) Y/Y%	Feb	5.3 (5.7)	5.9 (5.9)
UK	38	00.01	Lloyds business barometer	Feb	-	22
			Wednesday 01 March 2023			
Euro area		09.00	Final manufacturing PMI	Feb	<u>48.5</u>	48.8
Germany		08.55	Final manufacturing PMI	Feb	<u>46.5</u>	47.3
		08.55	Unemployment rate % (change 000s)	Feb	5.5 (-10.0)	5.5 (-22)
		13.00	Preliminary HICP (CPI) Y/Y%	Feb	9.0 (8.6)	9.2 (8.7)
France		08.50	Final manufacturing PMI	Feb	<u>47.9</u>	50.5
Italy		08.45	Manufacturing PMI	Feb	50.6	50.4
Spain	(E)	0815	Manufacturing PMI	Feb	48.8	48.4
UK	\geq	00.01	BRC shop price indec Y/Y%	Feb	-	8.0
	38	07.00	Nationwide house price index M/M% (Y/Y%)	Feb	-0.6 (-1.0)	-0.6 (1.1)
	\geq	09.30	Final manufacturing PMI	Feb	<u>49.2</u>	47.0
		09.30	Consumer credit £bn (Y/Y%)	Jan	0.7 (-)	0.5 (7.2)
	38	09.30	Mortgage lending £bn (approvals 000s)	Jan	2.9 (35.0)	3.2 (35.6)
			Thursday 02 March 2023			
Euro area	(D)	10.00	Preliminary HICP (core HICP) Y/Y%	Feb	<u>7.9 (5.1)</u>	8.5 (5.2)
		10.00	Unemployment rate %	Jan	6.6	6.6
Italy		10.00	Preliminary HICP (CPI) Y/Y%	Feb	9.7 (9.1)	10.7 (10.0)
Spai	*	08.00	Unemployment change 000s	Feb		70.7
_	***		Friday 03 March 2023			
Euro area	(,)	09.00	Final services (composite) PMI	Feb	<u>53.0 (52.3)</u>	50.8 (50.3)
	(C. A.)	10.00	PPI Y/Y%	Jan	-0.3 (17.7)	24.6
Germany		07.00	Trade balance	Jan	11.0	10.0
_		08.55	Final services (compsoite) PMI	Feb	<u>51.3 (51.1)</u>	50.7 (49.9)
France		07.45	Industrial production M/M% (Y/Y%)	Jan 	0.3 (0.3)	1.1 (1.4)
		08.50	Final services (compsoite) PMI	Feb	<u>52.8 (-)</u>	49.4 (49.1)
Italy		08.45	Services (composite) PMI	Feb	-	51.2 (51.2)
		09.00	Final GDP Q/Q% (Y/Y%)	Q4	-0.1 (1.7)	0.5 (2.7)
Spain	(E)	0815	Services (composite) PMI	Feb	54.8 (-)	52.7 (51.6)
UK	\geq	09.30	Final services (composite) PMI	Feb	<u>53.3 (53.0)</u>	48.7 (48.5)

*Approximate date of release. Source: Bloomberg and Daiwa Capital Markets Europe Ltd.

Euro wrap-up 24 February 2023



Country		GMT	Event / Auction
Country		GIVIT	Monday 27 February 2023
			- Nothing scheduled -
			Tuesday 28 February 2023
Germany		10.30	Auction: €6.0bn of 2.5% 2025 bonds
UK		12.30	BoE's Mann scheduled to speak – "Interaction of monetary and fiscal policy and financing conditions"
			Wednesday 01 March 2023
Euro area	$\mathcal{A}_{i,j}^{(n)}$	15.00	ECB's Visco scheduled to speak – "Monetary policy and the return of inflation"
Germany		10.30	Auction: €1.50bn of 1.00% 2038 bonds
		10.30	Auction: €1.00bn of 4.25% 2039 bonds
UK		10.00	BoE Governor Bailey scheduled to speak – "Cost of living crisis"
		10.00	Auction: £2.50bn of 3.75% 2038 bonds
			Thursday 02 March 2023
Euro area		12.30	ECB publishes account of February policy-setting meeting
	$\{ \{ \} \} \}$	12.30	ECB's Schnabel scheduled to speak at Money Market Contact Group
France		09.50	Auction: 2.00% 2032 bonds
		09.50	Auction: 1.25% 2034 bonds
		09.50	Auction: 1.25% 2038 bonds
		09.50	Auction: 4.00% 2060 bonds
UK	36	10.00	Auction: £650mn of 0.125% 2051 index-linked bonds
	36	15.00	BoE Chief Economist Pill scheduled to speak – "2023 economic outlook – a year of growth or survival?"
			Friday 03 March 2023
Euro area	(C)	08.00	ECB's Vasle and Muller scheduled to speak on inflation

Source: Bloomberg and Daiwa Capital Markets Europe Ltd.

Access our research blog at:

https://www.uk.daiwacm.com/ficc-research/recent-blogs

This research report is produced by Daiwa Securities Co. Ltd., and/or its affiliates and is distributed by Daiwa Capital Markets Europe Limited. Daiwa Capital Markets Europe Limited is authorised and regulated by The Financial Conduct Authority and is a member of the London Stock Exchange and Eurex Exchange. Daiwa Capital Markets Europe Limited and its affiliates may, from time to time, to the extent permitted by law, participate or invest in other financing transactions with the issuers of the securities referred to herein (the "Securities"), perform services for or solicit business from such issuers, and/or have a position or effect transactions in the Securities or options thereof and/or may have acted as an underwriter during the past twelve months for the issuer of such securities. In addition, employees of Daiwa Capital Markets Europe Limited and its affiliates may have positions and effect transactions in such securities or options and may serve as Directors of such issuers. Daiwa Capital Markets Europe Limited may, to the extent permitted by applicable UK law and other applicable law or regulation, effect transactions in the Securities before this material is published to recipients.

This publication is intended for investors who are MiFID 2 Professional (or equivalent) Clients and should not therefore be distributed to such Retail Clients. Should you enter into investment business with Daiwa Capital Markets Europe's affiliates outside the United Kingdom, we are obliged to advise that the protection afforded by the United Kingdom regulatory system may not apply; in particular, the benefits of the Financial Services Compensation Scheme may not be available.

Daiwa Capital Markets Europe Limited has in place organisational arrangements for the prevention and avoidance of conflicts of interest. Our conflict management policy is available at http://www.uk.daiwacm.com/about-us/corporate-governance-regulatory. Regulatory disclosures of investment banking relationships are available at https://daiwa3.bluematrix.com/sellside/Disclosures.action.

Explanatory Document of Unregistered Credit Ratings

This report may use credit ratings assigned by rating agencies that are not registered with Japan's Financial Services Agency pursuant to Article 66, Paragraph 27 of the Financial Instruments and Exchange Act. Please review the relevant disclaimer regarding credit ratings issued by such agencies at: https://lzone.daiwa.co.jp/l-zone/disclaimer/creditratings.pdf

IMPORTANT

This report is provided as a reference for making investment decisions and is not intended to be a solicitation for investment. Investment decisions should be made at your own discretion and risk. Content herein is based on information available at the time the report was prepared and may be amended or otherwise changed in the future without notice. We make no representations as to the accuracy or completeness. Opinions [and/or estimates] reflect a judgment as at the date of publication and are subject to change without notice. Daiwa Capital Markets Europe Limited retains all rights related to the content of this report, which may not be redistributed or otherwise transmitted without prior consent.