

Outlook for 30Y JGB Auction

JX67 tap may receive a less-than-enthusiastic response from investors at the current 0.610-0.615% level

- ✓ We would like to think about our bidding stance, assuming that the 30Y JGB yield will move in the 0.60-0.65% level over the next one month. The key to smooth primary sale of JX67 tap will likely be demand from investors above 0.6%. We see that there is a possibility that tomorrow's auction will tail slightly, if it is held at the current 0.610-0.615% level.
- ✓ Expecting the yield curve to steepen in a tight issuance schedule around the long end of the curve toward early September, we lack strong appetite for building new curve positions with 30Y. If any, however, it may be worth considering buying 20Y/30Y/40Y butterfly.

Strategic Memorandum DSTE395 FICC Research Dept.

Senior JGB Strategist **Keiko Onogi** +813 5555 8788 keiko.onogi@daiwa.co.jp

Daiwa Securities Co. Ltd.

Auction Details

Auction Date: August 18, 2020 Issue Date: August 19, 2020

Maturity Date: June 20, 2050

Offering Amount: About 900 billion yen

Exp. Rating on Auction Results

1 2		3	4	5		
 Failed	Poor	Average	Good	Outstanding		

Swinging back to the 0.6% level

After the previous 30Y JGB auction went well at the 0.615-0.620% level (vs. WI closing at 0.620% on previous day) amid growing caution about the substantial increase in JGB issuance, the 30Y JGB yield momentarily fell to 0.540% (during intraday trading on July 9) partly because superlong JGBs lured investors again. Meanwhile, better sellers in large lot came out around the level, pushing the 30Y JGB yield up to 0.615% at one point (during intraday trading on July 16). Then, the yield temporarily declined to 0.510% at the end of July on an intraday basis, while the 20Y and 40Y JGB auctions went well as well. Since the beginning of August, the 30Y JGB yield has been on an uptrend amid a clearer trend of higher stock prices/lower bond prices partly due to increasing expectations for practical use of COVID-19 vaccines in the immediate future. JX67 has traded at 0.615% for the past two days.

The key to smooth primary sale of JX67 tap will likely be demand from investors at 0.610-0.615%

We check the environment surrounding the JGB market. On August 13, the UK government decided to resume a 2-week self-isolation rule to those who arrive in the UK from some countries including France. Partly due to stronger concerns about another downturn in European economic activities, we saw a rebound in US Treasuries, on which the 10Y Treasury yield had risen above 0.7%, a threshold level. Following US Treasures, JGBs also rebounded today. Although expectations for practical use of COVID-19 vaccines in the immediate future are increasing, we are unable to become completely optimistic about economic activities especially in the near term. In the US, there has been no progress in

^{*} New 30Y JGBs will be the first reopening of JX67 carrying a 0.4% coupon.

^{**} On August 17, JX67 traded at 0.610-0.615% (-0.5bp - unch v. previous day's close) and closed at 0.615% (unch).



discussions regarding the expired economic measures to cope with the pandemic. We think that the recent plunge in JGBs via US Treasuries may let up in the near term. Meanwhile, from tomorrow's 30Y JGB auction to the 20Y JGB auction scheduled for September 10, the MOF will supply superlong JGBs every week, totaling about 4.2tn yen. As an anomaly under the YCC policy, there is a possibility that the yield curve in the superlong zone is more likely to steepen in a tight supply schedule around the long end of the curve. In such an environment, we summarize key points to think about our bidding stance at tomorrow's auction as follows:

- ✓ Primary dealers do not appear fully prepared for tomorrow's auction: Short-covering by primary dealers may be limited in the 30Y sector at tomorrow's auction. Currently, it is difficult to aggressively take risk in a volatile market. Under the circumstances, primary dealers do not appear fully prepared for tomorrow's auction. The key to smooth primary sale of JX67 tap will likely be demand from investors;
- ✓ No worries needed about demand from investors above 0.615%, new price for JX67, though: Regarding demand from investors, major investors have been increasing their purchases of superlong JGBs since the beginning of FY20, indicating an increase in the "leveling" purchases. If JX67 is set above 0.615%, new price level, additional demand over leveling purchases is expected;
- ✓ **Not overvalued in terms of relative value:** Our analysis based on data since the previous 30Y JGB auction and that during the past three months shows that the 30Y sector is not expensive on the intermediate to superlong zone of the curve. Rather, it is noticeably undervalued vs. the 25-28Y sectors (Appendix 3). Since the previous 30Y JGB auction, the 30Y asset swap spread had tightened (cash cheaper against swaps). However, the spread has been widening over the past few days. As of closing on August 14, the spread stayed at around the level as of the previous 30Y JGB auction.

We think about our bidding stance, assuming that the 30Y JGB yield will move in the 0.60-0.65% level over the next one month

All in all, we would like to think about our bidding stance, assuming that the 30Y JGB yield will move in the 0.60-0.65% level over the next one month. The key to smooth primary sale of JX67 tap will likely be demand from investors above 0.6%. We see that there is a possibility that tomorrow's auction will tail slightly, if it is held at the current level (0.610-0.615%). In terms of relative value, expecting the yield curve to steepen in a busy issuance schedule around the long end of the curve toward early September, we lack strong appetite for building new curve positions with 30Y. If any, however, it may be worth considering buying 20Y/30Y/40Y butterfly (buying 30Y/selling 20Y and 40Y). The 30Y sector is relatively cheap on the 20-40Y zone of the curve (Appendix 7). In addition, positive carry is expected from the position even if the shape of the curve is unchanged in an investment horizon.

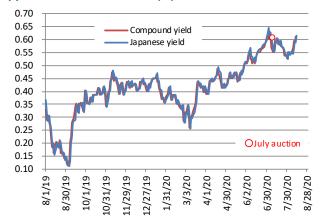
30Y JGB Auction Results

Auction Date	Issue #	Coupon (%)	Maturity	Amt Issued (billion yen)	B/C	Average Accepted Price (Yen)	Lowest Accepted Price (Yen)	Tail (Yen)	Average Accepted Yield (%)	Highest Accepted Yield (%)	Tail (%)	Allotment (%)	Rating	Close on Auction Day (%)
8/18/20	67R	0.6	6/20/50	900*										
7/7/20	67	0.6	6/20/50	966.7	3.92	99.68	99.60	0.08	0.612	0.615	0.003	29.2307	Good	0.610
6/4/20	66R	0.4	3/20/50	699.3	2.84	96.66	96.55	0.11	0.529	0.534	0.005	33.7612	Avg	0.540
5/14/20	66R	0.4	3/20/50	719.4	3.69	98.69	98.60	0.09	0.449	0.453	0.004	65.4037	Avg	0.455
4/7/20	66	0.4	3/20/50	699.7	3.53	99.29	98.90	0.39	0.426	0.441	0.015	28.6764	Poor	0.445
3/5/20	65R	0.4	12/20/49	720.5	3.65	101.75	101.65	0.10	0.335	0.339	0.004	29.4762	Good	0.345
2/6/20	65R	0.4	12/20/49	701.6	3.73	99.30	99.25	0.05	0.426	0.428	0.002	70.0249	Good	0.420
1/9/20	65	0.4	12/20/49	699.0	3.66	99.18	99.10	0.08	0.430	0.433	0.003	5.2076	Good	0.430
12/5/19	64R	0.4	9/20/49	802.5	3.69	99.20	99.15	0.05	0.430	0.432	0.002	88.7986	Good	0.415
11/12/19	64R	0.4	9/20/49	699.5	3.66	98.46	98.30	0.16	0.458	0.464	0.006	6.0070	Poor	0.480
10/10/19	64	0.4	9/20/49	795.1	3.87	100.46	100.40	0.06	0.382	0.385	0.003	17.7786	Good	0.360
9/5/19	63R	0.4	6/20/49	797.6	3.45	107.41	107.30	0.11	0.140	0.144	0.004	53.1585	Avg	0.134
8/6/19	63R	0.4	6/20/49	699.3	3.50	102.95	102.75	0.20	0.292	0.299	0.007	81.5080	Avg	0.305
7/4/19	63	0.4	6/20/49	799.4	4.01	101.15	101.00	0.15	0.357	0.362	0.005	13.0239	Avg	0.345

^{*} Amount the Ministry of Finance plans to issue Source: Ministry of Finance (MOF), Daiwa Securities.

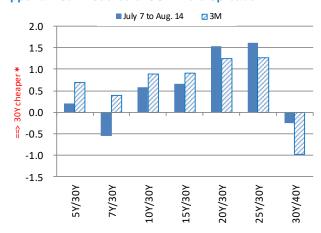


Appendix 1: 30Y JGB Yield (%)



Source: Daiwa Securities.

Appendix 3a: Z-scores of JGB Yield Spreads



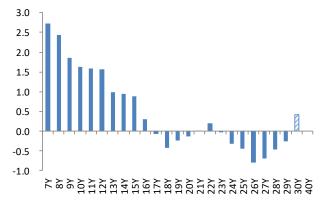
Note: For 30Y/40Y, 30Y richer at + and cheaper at – v. 40Y Source: Daiwa Securities.

Appendix 4: 30Y JGB Asset Swap Spread (bp)



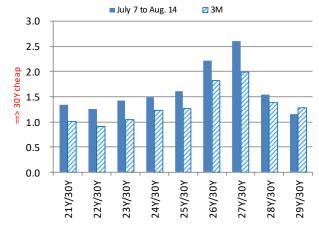
Note: 6M Yen LIBOR basis . Source: Daiwa Securities.

Appendix 2: JGB Yield Change (July 7 vs. Aug. 14)



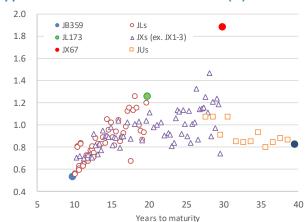
Source: Daiwa Securities.

Appendix 3b: Z-scores of JGB Yield Spreads



Source: Daiwa Securities.

Appendix 5: JGB 3M Total Return Curve (%)

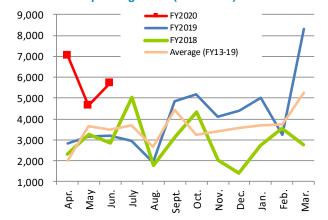


Note: Based on JGB yield curve on Aug. 14, assuming that the yield curve shape does not change and factoring roll-down effect etc.

Source: Daiwa Securities

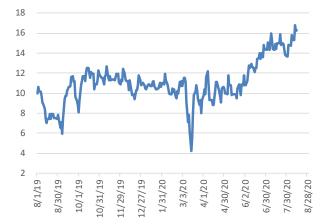


Appendix 6a: Trend of Life and Non-life Insurers' Net Purchase of Superlong JGBs (Yen 100M)



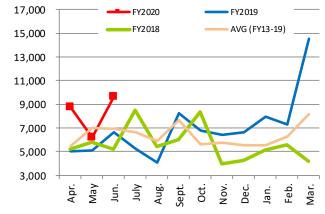
Source: JSDA

Appendix 7: JGB 20Y/30Y/40Y Butterfly Spread (bp)



Source: Daiwa Securities

Appendix 6b: Trend of Life and Non-life Insurers' Gross Purchase of Superlong JGBs (Yen 100M)



Source: JSDA



Explanatory Document of Unregistered Credit Ratings

In order to ensure the fairness and transparency in the markets, Credit Rating Agencies became subject to the Credit Rating Agencies' registration system based on the Financial Instruments and Exchange Act. In accordance with this Act, in soliciting customers, Financial Instruments Business Operators, etc. shall not use the credit ratings provided by unregistered Credit Rating Agencies without informing customers of the fact that those Credit Rating Agencies are not registered, and shall also inform customers of the significance and limitations of credit ratings, etc.

■ The Significance of Registration

Registered Credit Rating Agencies are subject to the following regulations:

- 1) Duty of good faith.
- 2) Establishment of control systems (fairness of the rating process, and prevention of conflicts of interest, etc.).
- 3) Prohibition of the ratings in cases where Credit Rating Agencies have a close relationship with the issuers of the financial instruments to be rated, etc.
- 4) Duty to disclose information (preparation and publication of rating policies, etc. and public disclosure of explanatory documents).

In addition to the above, Registered Credit Rating Agencies are subject to the supervision of the Financial Services Agency ("FSA"), and as such may be ordered to produce reports, be subject to on-site inspection, and be ordered to improve business operations, whereas unregistered Credit Rating Agencies are free from such regulations and supervision.

■ Credit Rating Agencies

[Standard & Poor's]

The Name of the Credit Rating Agencies group, etc

The name of the Credit Rating Agencies group: S&P Global Ratings ("Standard & Poor's")

The name and registration number of the Registered Credit Rating Agency in the group: S&P Global Ratings Japan Inc. (FSA commissioner (Rating) No.5)

How to acquire information related to an outline of the rating policies and methods adopted by the person who determines Credit Ratings

The information is posted under "Unregistered Rating Information" (http://www.standardandpoors.co.jp/unregistered) in the "Library and Regulations" section on the website of S&P Global Ratings Japan Inc. (http://www.standardandpoors.co.jp)

Assumptions, Significance and Limitations of Credit Ratings

Credit ratings assigned by Standard & Poor's are statements of opinion on the future credit quality of specific issuers or issues as of the date they are expressed and they are not indexes which show the probability of the occurrence of the failure to pay by the issuer or a specific debt and do not guarantee creditworthiness. Credit ratings are not a recommendation to purchase, sell or hold any securities, or a statement of market liquidity or prices in the secondary market of any issues

Credit ratings may change depending on various factors, including issuers' performance, changes in external environment, performance of underlying assets, creditworthiness of counterparties and others. Standard & Poor's conducts rating analysis based on information it believes to be provided by the reliable source and assigns credit ratings only when it believes there is enough information in terms of quality and quantity to make a conclusion. However, Standard & Poor's does not perform an audit, due diligence or independent verification of any information it receives from the issuer or a third party, or guarantee its accuracy, completeness or timeliness of the results by using the information. Moreover, it needs to be noted that it may incur a potential risk due to the limitation of the historical data that are available for use depending on the rating.

This information is based on information Daiwa Securities Co. Ltd. has received from sources it believes to be reliable as of March 7th, 2017, but it does not guarantee accuracy or completeness of this information. For details, please refer to the website of S&P Global Ratings Japan Inc. (http://www.standardandpoors.co.jp)

The Name of the Credit Rating Agencies Group, etc
The name of the Credit Rating Agencies group: Moody's Investors Service ("MIS")
The name and registration number of the Registered Credit Rating Agency in the group: Moody's Japan K.K. (FSA commissioner (Rating) No.2)

How to acquire information related to an outline of the rating policies and methods adopted by the person who determines Credit Ratings

The information is posted under "Unregistered Rating explanation" in the section on "The use of Ratings of Unregistered Agencies" on the website of Moody's Japan K.K. (The website can be viewed after clicking on "Credit Rating Business" on the Japanese version of Moody's website (https://www.moodys.com/pages/default_ja.aspx)

Assumptions, Significance and Limitations of Credit Ratings

Credit ratings are Moody's Investors Service's ("MIS") current opinions of the relative future credit risk of entities, credit commitments, or debt or debt-like securities. MIS defines credit risk as the risk that an entity may not meet its contractual, financial obligations as they come due and any estimated financial loss in the event of default. Credit ratings do not address any other risk, including but not limited to: liquidity risk, market value risk, or price volatility. Credit ratings do not constitute investment or financial advice, and credit ratings are not recommendations to purchase, sell, or hold particular securities. No warranty, express or implied, as to the accuracy, timeliness, completeness, merchantability or fitness for any particular purpose of any such rating or other opinion or information, is given or made by MIS in

Based on the information received from issuers or from public sources, the credit risks of the issuers or obligations are assessed. MIS adopts all necessary measures so that the information it uses in assigning a credit rating is of sufficient quality and from sources MIS considers to be reliable. However, MIS is not an auditor and cannot in every instance independently verify or validate information received in the rating process.

This information is based on information Daiwa Securities Co. Ltd. has received from sources it believes to be reliable as of April 16th, 2018, but it does not guarantee accuracy or completeness of this information. For details, please refer to the website of Moody's Japan K.K. (https://www.moodys.com/pages/default_ja.aspx)

[Fitch]

The Name of the Credit Rating Agencies group, etc

The name of the Credit Rating Agencies group: Fitch Ratings ("Fitch")
The name and registration number of the Registered Credit Rating Agency in the group: Fitch Ratings Japan Limited (FSA commissioner (Rating) No.7)

How to acquire information related to an outline of the rating policies and methods adopted by the person who determines Credit Ratings

The information is posted under "Outline of Rating Policies" in the section of "Regulatory Affairs" on the website of Fitch Ratings Japan Limited (https://www.fitchratings.com/site/japan)

Assumptions, Significance and Limitations of Credit Ratings

Ratings assigned by Fitch are opinions based on established criteria and methodologies. Ratings are not facts, and therefore cannot be described as being "accurate" or "inaccurate". Credit ratings do not directly address any risk other than credit risk. Credit ratings do not comment on the adequacy of market price or market liquidity for rated instruments. Ratings are relative measures of risk; as a result, the assignment of ratings in the same category to entities and obligations may not fully reflect small differences in the degrees of risk. Credit ratings, as opinions on relative ranking of vulnerability to default, do not imply or convey a specific statistical probability of

In issuing and maintaining its ratings, Fitch relies on factual information it receives from issuers and underwriters and from other sources Fitch believes to be credible. Fitch conducts a reasonable investigation of the factual information relied upon by it in accordance with its ratings methodology, and obtains reasonable verification of that information from independent sources, to the extent such sources are available for a given security or in a given jurisdiction. The assignment of a rating to any issuer or any security should not be viewed as a guarantee of the accuracy, completeness, or timeliness of the information relied on in connection with the rating or the results obtained from the use of such information. If any such information should turn out to contain misrepresentations or to be otherwise misleading, the rating associated with that information may not be appropriate. Despite any verification of current facts, ratings can be affected by future events or conditions that were not anticipated at the time a rating was issued or affirmed.

For the details of assumption, purpose and restriction of credit ratings, please refer to "Definitions of ratings and other forms of opinion" on the website of Fitch Rating

This information is based on information Daiwa Securities Co. Ltd. has received from sources it believes to be reliable as of September 27th, 2019, but it does not guarantee accuracy or completeness of this information. For details, please refer to the website of Fitch Rating Japan Limited (https://www.fitchratings.com/site/japan)

February 2020



IMPORTANT

This report is provided as a reference for making investment decisions and is not intended to be a solicitation for investment. Investment decisions should be made at your own discretion and risk. Content herein is based on information available at the time the report was prepared and may be amended or otherwise changed in the future without notice. We make no representations as to the accuracy or completeness. Daiwa Securities Co. Ltd. retains all rights related to the content of this report, which may not be redistributed or otherwise transmitted without prior consent.

Conflicts of Interest: Daiwa Securities Co. Ltd. may currently provide or may intend to provide investment banking services or other services to the company referred to in this report. In such cases, said services could give rise to conflicts of interest for Daiwa Securities Co. Ltd.

Daiwa Securities Co. Ltd. and Daiwa Securities Group Inc.: Daiwa Securities Co. Ltd. is a subsidiary of Daiwa Securities Group Inc.

Other Disclosures Concerning Individual Issues:

1) As of 26 April 2016, Daiwa Securities Co. Ltd., its parent company Daiwa Securities Group Inc., GMO Financial Holdings, Inc., and its subsidiary GMO CLICK Securities, Inc. concluded a basic agreement for the establishment of a business alliance between the four companies.

As of end-December 2017, Daiwa Securities Group Inc. owned shares in GMO Financial Holdings, Inc. equivalent to approximately 9.3% of the latter's outstanding shares. Given future developments in and benefits from the prospective business alliance, Daiwa Securities Group Inc. could boost its stake in GMO Financial Holdings, Inc. to up to 20% of outstanding shares.

- 2) Daiwa Real Estate Asset Management is a subsidiary of Daiwa Securities Group Inc. and serves as the asset management company for the following J-REITS: Daiwa Office Investment Corporation (8976), Nippon Healthcare Investment Corporation (3308), Japan Rental Housing Investments (8986).
- 3) Samty Residential Investment became a consolidated subsidiary of Daiwa Securities Group Inc. effective 10 September 2019.
- 4) On 30 May 2019, Daiwa Securities Group Inc. formalized an equity/business alliance with Samty, and as of 14 June 2019 it owned 16.95% of shares outstanding in Samty along with convertible bonds with a par value of Y10bn. Conversion of all of said convertible bonds into common shares would bring the stake of Daiwa Securities Group Inc. in Samty to 27.28%.
- 5) Daiwa Securities Group Inc. and Credit Saison Co., Ltd. entered into a capital and business alliance, effective 5 September 2019. In line with this alliance, Daiwa Securities Group Inc. is to acquire up to 5.01% of Credit Saison's total common shares outstanding (excl. treasury shares; as of 31 Jul 2019).

6) NEC (6701): NOTICE REGARDING U.S. PERSONS: This report is not intended for distribution to or use by any person in the United States. Securities issued by NEC Corporation have been suspended from registration in the U.S. and are subject to an order of the U.S. Securities and Exchange Commission dated June 17, 2008, pursuant to Section 12(j) of the Securities Exchange Act of 1934. This document is not a recommendation or inducement of any purchase or sale of such securities by any person or entity located in the U.S. Daiwa Securities Co. Ltd. disclaims any responsibility to any such person with respect to the content of this document. Any U.S. person receiving a copy of this report should disregard it.

Notification items pursuant to Article 37 of the Financial Instruments and Exchange Law

(This Notification is only applicable to where report is distributed by Daiwa Securities Co. Ltd.)

If you decide to enter into a business arrangement with our company based on the information described in this report, we ask you to pay close attention to the following items.

- In addition to the purchase price of a financial instrument, our company will collect a trading commission* for each transaction as agreed beforehand with you. Since commissions may be included in the purchase price or may not be charged for certain transactions, we recommend that you confirm the commission for each transaction. In some cases, our company also may charge a maximum of \(\frac{1}{2}\)2 million per year as a standing proxy fee for our deposit of your securities, if you are a non-resident.
- For derivative and margin transactions etc., our company may require collateral or margin requirements in accordance with an agreement made beforehand with you. Ordinarily in such cases, the amount of the transaction will be in excess of the required collateral or margin requirements**.
- There is a risk that you will incur losses on your transactions due to changes in the market price of financial instruments based on fluctuations in interest rates, exchange rates, stock prices, real estate prices, commodity prices, and others. In addition, depending on the content of the transaction, the loss could exceed the amount of the collateral or margin requirements.
- There may be a difference between bid price etc. and ask price etc. of OTC derivatives handled by our company.
- Before engaging in any trading, please thoroughly confirm accounting and tax treatments regarding your trading in financial instruments with such experts as certified public accountants.
- * The amount of the trading commission cannot be stated here in advance because it will be determined between our company and you based on current market conditions and the content of each transaction etc.
- ** The ratio of margin requirements etc. to the amount of the transaction cannot be stated here in advance because it will be determined between our company and you based on current market conditions and the content of each transaction etc.

When making an actual transaction, please be sure to carefully read the materials presented to you prior to the execution of agreement, and to take responsibility for your own decisions regarding the signing of the agreement with our company.

Corporate Name: Daiwa Securities Co. Ltd.

Registered: Financial Instruments Business Operator, Chief of Kanto Local Finance Bureau (Kin-sho) No.108

Memberships: Japan Securities Dealers Association, The Financial Futures Association of Japan, Japan Investment Advisers Association, Type II Financial Instruments Firms Association